

TESTER PLANNER

BUDGET DOCTOR



SO YOU WANT TO KNOW IF A DIGITAL PLANNER WORKS FOR YOU?

GREAT! LET'S FIND OUT. YOU'RE GOING TO NEED AN APP THAT ANNOTATES PDFS. I USE GOODNOTES 5 BUT THERE ARE LOTS OF OTHER ONES LIKE NOTEABILITY, XODO, NOTESHELF, ETC.

ONCE YOU'VE DOWNLOADED THIS PLANNER ONTO AN APP THAT CAN ANNOTATE IT, LET'S SEE IF YOU CAN CLICK THE TABS AND BUTTONS THAT'II BE IN THE PLANNER YOU WANT TO PURCHASE.

ON THE NEXT PAGE, FOLLOW THE CLICKING PROMPTS. IF YOU'RE ABLE TO CLICK ON THEM AND THEY TAKE YOU TO A PAGE, YOU'RE READY TO PURCHASE YOUR PLANNER! IF NOT, MAKE SURE TO TAP THE PENCIL ICON IN THE TOP RIGHT CORNER OF THE SCREEN TO SWITCH BETWEEN READING AND EDITING MODE.

READING MODE HYPERLINKS ARE ACTIVE- YOU CAN CLICK TABS & BUTTONS BUT CANNOT TYPE/WRITE

Editing Mode Editing tools active and Hyperlinks are not active- cannot click tabs and buttons to switch pages

AS LONG AS YOU CAN NAVIGATE THROUGH THE PLANNER AND WRITE, YOU'RE READY FOR YOUR DIGITAL PLANNER!

HAPPY PLANNING!

BUDGET DOCTOR 2020

With Love, Catherine

TIPS FOR USE



Click the buttons to go to their corresponding pages





Click the tabs to go to their corresponding pages



Click this symbol to go to the index page



If the tabs/buttons are not working, make sure you're using your PDF markup app in 'Reading Mode'-tabs typically don't work in editing mode

Click here to Read Digital Planner FAQs

Click here to PURCHASE your Planner

CONNECT:

⊠GET EMAILS- CLICK HERE!

O INSTAGRAM: @BUDGETDOCTOR



TIKTOK: @BUDGETDOCTOR



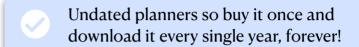
BUDGET DOCTOR 2020

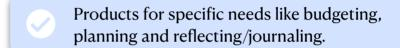
READY TO UPGRADE TO A FULL-SIZE PLANNER?

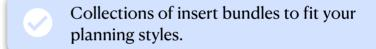


Visit the shop!









A tutorial guide with your purchase to walk you through each page.

Portrait & landscape options available.

Neutral and dark color options available.

BUDGET DOCTOR 2020

YEARLY GOALS

